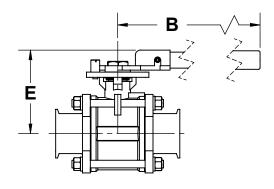
SIZE	Α	В	С	D	E	F (MM)	G (MM)	H (MM)
1/2"	4.3	4.9	1.5	2.0	3.1	36	42	9
3/4"	4.7	4.9	1.8	2.2	3.4	36	42	9
1"	4.9	5.4	2.1	2.4	3.6	42	50	11
1.5"	5.6	9.3	2.7	3.2	4.4	50	70	14
2"	6.4	9.3	3.1	3.8	4.7	50	70	14
2.5"	7.8	18.0	3.8	4.9	5.2	70	102	17
3"	9.0	18.3	4.2	5.4	5.7	70	102	17
4"	9.6	18.3	5.3	8.7	6.9	102	125	22

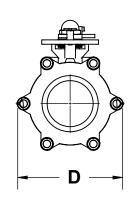


2.5" TO 4" SIZES ONLY SIZE SHOWN: 2.5" NOT TO SCALE

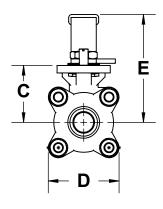
DIMENSIONS ARE IN INCHES UNLESS OTHERWISE SPECIFIED

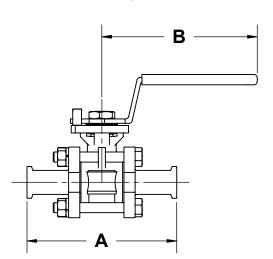


The Right Connection™



4" SIZE ONLY NOT TO SCALE





 $\emptyset G$ 

ØF

SIZE SHOWN: 3/4"

## PROPRIETARY AND CONFIDENTIAL

This drawing is owned by Dixon Valve & Coupling Co. and shall be returned upon demand. It is loaned on condition that it shall not be copied or reproduced or submitted to others without the owners consent. In accepting it subject to this condition the recipient further agrees that this drawing or any design detail or concept disclosed herein shall not be used in any way detrimental to or in competition with the owner. If the recipent does not agree to the terms of this agreement they shall return this drawing immediately. The information contained in this drawing is subject to change without notice.

## DO NOT SCALE THIS DRAWING

## DIXON U.S.A.

H (STEM)

THE RIGHT CONNECTION ™

DESCRIPTION:

2 WAY SANITARY BALL VALVE WITH CLAMP ENDS

MATERIAL(S):

BV2C\_(050-400)CC-A